

Psychology Department Meeting

Thursday, October 3, 2023

Psychology Department Meeting Attendance

<u>Meeting Notes</u> are found in red text embedded in the PowerPoint.

Psychology Faculty

Mohammed Abdelhamid Sharona Atkins

- ♥Yun Chu Brad Conn
- Kevin Dooley
 Jennifer Duarte
 Yara Farah
 Julio Farias
 Stephanie Foley
- Renee Galbavy Eddie Galvan

LaFaune Gordon Donte Green Angel Hall Amy Himsel

Psychology Faculty

Justin Huft Sabine Huemer Michael Huff Lorrie Kato **Roberto Montes** Farshid Moshrefi Kim Nguyen Bernadette O'Leary Jennifer Robinson Laris Rodriguez-Citron Angela Simon Mary Stelter Michael Wynne Arianna Yates

Dean: Christina Gold
Assoc. Dean: Irena Zugic
Admin Clerk: Cecelia Mataalii
Division Counselor: Cheryl Kroll

Psychology Department Meeting Agenda

I) Reports

- a) Cheryl Kroll, Counseling
- b) Artificial Intelligence and Fraud
- c) Psychology Position Request (Ranked #1; Yun Chu faculty rep on College Committee)
- II) Scheduling, Enrollment, Success and Gaps

III) Department Business

- a) Committee Representatives
- c) Curriculum
- d) SLOs, Curriculum and Program Review

Counseling Updates for Department Meetings: Fall 2023

Transfer Center Events:

https://www.elcamino.edu/academics/transfer-center/events-and-workshops/index.aspx.

It's time for students to fill out their university applications for Fall 2024. To this end, the Transfer Center will host CSU/UC application workshops beginning on October 1st. Both in person and virtual options will be available through the end of November. Students will sign up on the Transfer Center website using the link above. Note: These applications are more complicated than they used to be, so please encourage your students to attend!

Career Center Events:

https://www.elcamino.edu/support/careers/index.aspx

More meta major resources have been added to this website and students can now access job opportunities here as well.

Scheduling Counseling Appointments:

All general counselors were on Express/Drop In for the first two weeks. Regular appointments resume on the week of September 11th. Students are able to book appointments via this link: https://www.elcamino.edu/support/counseling/appointments.aspx.

If students have trouble scheduling, please feel free to have them contact me directly. My office has moved to BSSB 120.

<u>Meta Major Outreach</u>

Current events include: Contacting BSS majors with 40+ units to inform them of our Transfer Center events and to connect them to the Transfer Center; hosting a career panel for social work and Cdev majors (with other majors to follow in separate terms); possibly creating a BSS social media page to give students a central place to access information regarding upcoming events, resources, etc.; and outreaching to our 182 African American BSS students who do not belong to a cohort and who do not have an education plan. Per the flyer slotted in your boxes at the outset of the term, we will also continue to host Chat With a Counselor events and meta major drop in events.

Thank you for helping us to keep our students informed of the resources we provide!

Artificial Intelligence and Fraudulent Students

<u>Meeting Notes</u>: The department discussed the rising rates of fraud and related use of artificial intelligence this Summer and Fall.

- Create an assignment that can't be answered by AI or a BOT that is required to stay enrolled and helps weed out fraudulent students. The Distance Education Office recommends requiring a student to post a short introductory video or audio post or using an interaction on Pronto.
- Drop students as No Shows who do not complete the assignment, or do not complete it in the required format.
- You can always reinstate a student who is mistakenly dropped.
- Send a list of the fraudulent students you dropped with their name, email and student id, to the financial aid office (<u>eccfaid@elcamino.edu</u>).
- After No Shows, require a student suspected of fraud to meet with you on Zoom to stay enrolled. Drop them if they don't respond or show to the meeting.
- If you find a fraudulent student after No Shows have been filed, submit a <u>Maxient</u> form and select "suspected fraud" as the reason for the report. It will go to Student Development, Financial Aid and Admissions & Records. You can submit multiple students on one Maxient report. This will trigger the student discipline process which can lead to the withdrawal of the student(s) from your course.

Psychology FT Tenure-Track Position Request

- BSS Position Requests (Ranking by Division Council)
 - 1. Psychology
 - 2. Human Development
 - 3. Anthropology
 - 4. History
- 28 Campus-wide Requests
- College Faculty Position Committee meets Thursday, Oct. 5 and makes recommendation to President.
- President will review the list and make final decisions about hiring by Thanksgiving.
- We haven't been told the Faculty Obligation Number and don't know how many positions will be hired.

Summer Section Count

Meeting Notes: The summer offerings are nearing prepandemic levels.

Course	Summer 2020 (32 sections)	Summer 2021 (29 sections)	Summer 2022 (27 sections)	Summer 2023 (30 sections)
101	12	10	13	16
102	2	2	1	1
103	1	2	2	2
107	3	2	2	2
109A	2	3	2	2
109B	3	4	2	2
115	3	2	1	1
116	6	4	4	4

Fall Section Count 2020-23

<u>Meeting Notes</u>: This Fall 2023, the largest number of sections were offered since the start of the pandemic.

Class	Fall 2020 (75 sections)	Fall 2021 (71 sections)	Fall 2022 (77 sections)	Fall 2023 (84 sections)
101	28	26	37	40
101H	1	1	1	1
102	3	3	3	2
103	9	7	6	8
103H	1	2	1	1
107	5	4	4	4
108	2	2	2	2
109A	4	4	3	4
109B	6	7	6	7
110	?	0	1	1
112	2	2	2	2
115	4	3	3	3
116	9	9	7	7
119	1	1	1	1

Fall 2023 Schedule & Enrollment (week 3 snapshot)

Meeting Notes: In the Fall 2023 week 3 snapshot, the seats filled has increased by 6% from Fall 2022. More on-campus sections were offered and fill rates are up in them. The Dean is struggling to staff on campus sections for Spring. PT faculty are declining on-campus offers.

Fall 2022

Total Sections - 78 Seats Filled – 2,869 Overall Fill Rate – 85% fill rate

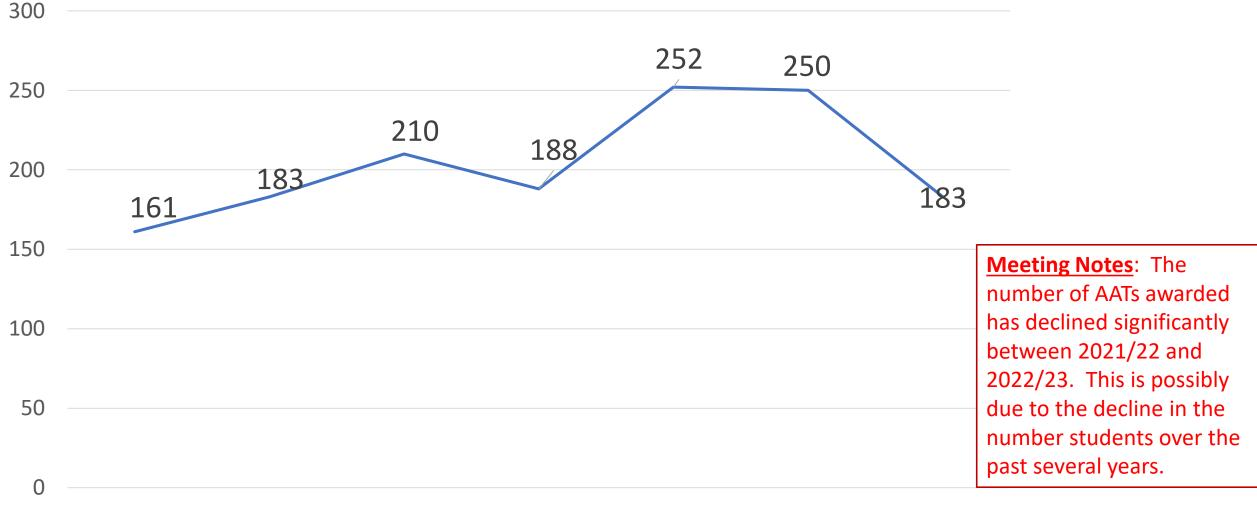
Online – 52 sections, 90% fill rate On Campus – 14 sections, 78% fill rate Hybrid – 8 sections, 69% fill rate Dual Enrollment – 4 sections, 57% fill

Fall 2023

Total Sections – 85 Seats Filled – 3,052 Overall Fill Rate – 84.5% fill rate

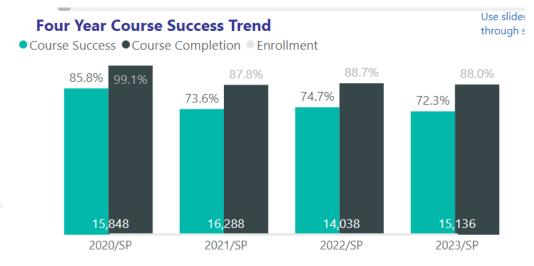
Online – 54 sections, 87% fill rate On Campus – 18 sections, 83.5% fill rate Hybrid – 9 sections, 84% fill rate Dual Enrollment – 4 sections, 47% fill

PSYCHOLOGY AAT DEGREES



2016-17 2017-18 2018-19 2019-20 2020-21 2021-22 2022-23

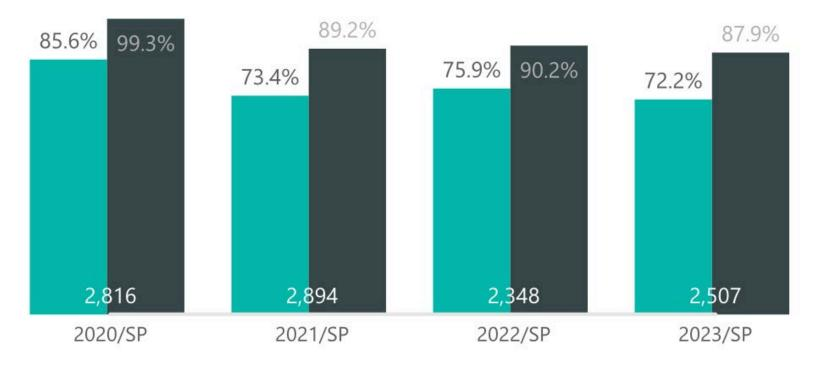
Behavioral and Social Sciences Division



Psychology

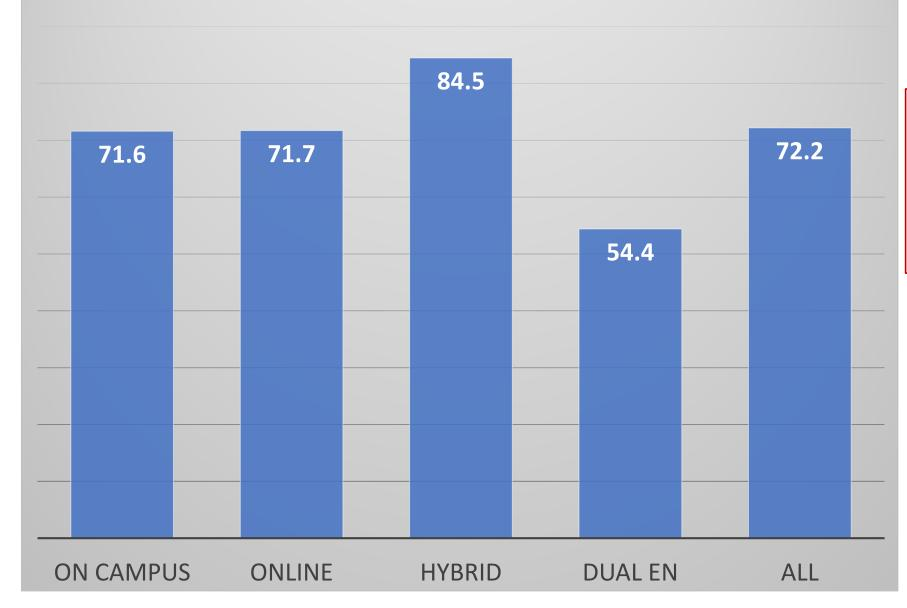
Four Year Course Success Trend

Course Success
 Course Completion
 Enrollment



Meeting Notes: Resembling BSS patterns, success rates were high during Spring 2020 with the outbreak of the pandemic. Since then, success rates have stayed relatively steady with a slight decline in Spring 2023.

Success by Modality – Psychology - Spring 2023



Meeting Notes: The Psychology faculty have done a terrific job of bringing the success rate in on-campus and online classes into alignment – they are nearly the same.

Psychology– Disaggregated Achievement – Last four Spring Semesters.

Race/Ethnicity Click on the + button to see data disaggregated by gender	Enrollment	Success Rate	Success Rate Gap	Course Completion Rate	Course Completion Gap
 American Indian 	34	64.7%	-12.2%	85.3%	-6.5%
🕀 Asian	1,421	89.7%	14.8%	95.3%	4.0%
Black or African American	1,470	66.7%	-11.8%	87.8%	-4.7%
+ Hawaiian/Pacific Islander	46	67.4%	-9.6%	95.7%	3.9%
Hispanic or Latina/e/o	5,631	75.2%	-3.7%	91.7%	-0.2%
Two or More Races	422	80.6%	3.8%	90.0%	-1.8%
Unknown or Decline	221	56.1%	-21.3%	88.2%	-3.7%
🕀 White	1,310	84.8%	9.0%	94.1%	2.6%

Race/Ethnicity Click on the + button to see data disaggregated by gender	Enrollment	Success Rate	Success Rate Gap	Course Completion Rate	Course Completion Gap
🗄 American Indian	34	64.7%	-12.2%	85.3%	-6.5%
🕀 Asian	1,421	89.7%	14.8%	95.3%	4.0%
🖽 Black or African American	1,470	66.7%	-11.8%	87.8%	-4.7%
Hawaiian/Pacific Islander	46	67.4%	-9.6%	95.7%	3.9%
🕀 Hispanic or Latina/e/o	5,631	75.2%	-3.7%	91.7%	-0.2%
Two or More Races	422	80.6%	3.8%	90.0%	-1.8%
Unknown or Decline	221	56.1%	-21.3%	88.2%	-3.7%
🕀 White	1,310	84.8%	9.0%	94.1%	2.6%
Race/Ethnicity	Enrollment			Course Completion	Course Completion
Race/Ethnicity Click on the + button to see data disaggregated by gender	Enrollment	Success Rate	Success Rate Gap	Course Completion Rate	Course Completion Gap
Click on the + button to see data	Enrollment 178			Completion	Completion
Click on the + button to see data disaggregated by gender		Rate	Gap	Completion Rate	Completion Gap
Click on the + button to see data disaggregated by gender	178	Rate 69.7%	Gap -7.0%	Completion Rate 90.4%	Completion Gap -0.6%
Click on the + button to see data disaggregated by gender	178 8,260	Rate 69.7% 86.5%	Gap -7.0% 11.3%	Completion Rate 90.4% 94.0%	Completion Gap -0.6% 3.5%
Click on the + button to see data disaggregated by gender	178 8,260 8,189	Rate 69.7% 86.5% 67.4%	Gap -7.0% 11.3% -10.7%	Completion Rate 90.4% 94.0% 87.7%	Completion Gap -0.6% 3.5% -3.8%
Click on the + button to see data disaggregated by gender American Indian Asian Black or African American Hawaiian/Pacific Islander	178 8,260 8,189 279	Rate 69.7% 669.7% 86.5% 67.4%	Gap -7.0% 11.3% -10.7% -9.3%	Completion Rate 90.4% 94.0% 87.7% 89.2%	Completion Gap -0.6% 3.5% -3.8% -1.8%
Click on the + button to see data disaggregated by gender American Indian American Indian Asian Black or African American Hawaiian/Pacific Islander Hispanic or Latina/e/o	178 8,260 8,189 279 32,674	Rate 69.7% 69.7% 86.5% 67.4% 67.4% 75.2%	Gap -7.0% 11.3% -10.7% -9.3% -3.1%	Completion Rate 90.4% 94.0% 87.7% 89.2% 90.8%	Completion Gap -0.6% 3.5% -3.8% -1.8% -0.5%

<u>Meeting Notes</u>: The equity gap for Black Psychology students is 11.8% and for Latina/o students, 3.7%. This is within 1% of the division gaps.

Psychology

Committee Representatives

Meeting Notes: The Psychology faculty reviewed their committee representation for accuracy. Kevin Dooley is Chairing the Success Team and serving on Senate. Yun is representing the Division on the Faculty Position Identification Committee.

Annual Plan – Angela

Division Council – Michael (Spring); Renee (Fall)

Division Curriculum Committee – Amy

Load Committee – Julio

SLO Committee – Angela and Amy

Area Council – Renee

Academic Technology Committee – Michael

Program Review – Amy (Lead)

Academic Awards – Michael

Success Team – Kevin Dooley

Academic Senate – Kevin Dooley

Faculty Position Identification Committee – Yun Chu

Student Learning Outcomes, Curriculum and Program Review

SLO Assessment

Spring 2023

PSYC 102 SLOs 1,2,3 – NOT DONE PSYC 115 SLOs 1,2,3 – DONE! PSYC 116 SLOs 1,2,3 – DONE ! PSYC 125 SLOs 1,2,3 – DONE !

Fall 2023

Angela and Amy sent out emails to everyone re: what they need to assess.

Gateway Course Assessment through Canvas. Simplifies the process with a standard assessment and allows for disaggregation, which is required by accreditation.

<u>Curriculum</u>

Psychology AAT degree

Program Review, Spring 2023

Thanks again to Amy and the faculty who helped her.

Reports and Announcements

<u>Meeting Notes</u>: The Psychology club is currently being revived. If the department is able to hire, they may include club experience or interest as a desired qualification. The program briefly sponsored a Psi Beta chapter but it was a lot work for faculty and the students did not engage. They seemed more motivated by resume building that participating. The faculty at the meeting prefer not to support it moving forward.

