

Economics Department Meeting

Wednesday, Sept. 28, 2022

Economics Department

Agenda

- I) Reports
 - a) Cheryl Kroll, Counseling
 - b) David Reed, BSS Student Success Team ECC Connect
- II) Scheduling, Enrollment, and Degrees
- III) Department Business
 - a) SLOs and Assessment
 - b) Curriculum
- IV) New Building Offices

Counseling Updates for Department Meetings: Fall 2022

Transfer Center Events:

https://www.elcamino.edu/academics/transfer-center/events-and-workshops/index.aspx.

On Campus University Fair: If your students could not attend today, please note that students may also book appointments with a wide variety of college/university representatives on our Transfer Center website as well.

September is TAG month and the Transfer Center will host TAG workshops all month, so please encourage students to sign up on the Transfer Center website if applicable.

CSU/UC Application workshops will commence on October 1st. Both in person and virtual options will be available. Students will sign up on the Transfer Center website.

Career Center Events:

https://www.elcamino.edu/support/careers/index.aspx

New resources have been added to this website and students can now access job opportunities here as well.

Scheduling Counseling Appointments:

Students are now able to book appointments via this link: https://www.elcamino.edu/support/counseling/appointments.aspx

My office is still temporarily located in MBAH 453 until we move into our new space.

Meta Major Outreach

In addition to our gateway courses, we will be reaching out to all new BSS meta major students for educational planning this semester.

We will also begin to host "What Can I Do With a Major In?" workshops for our majors, beginning with psychology and sociology this semester.

We likewise participated in the Student Support Expo on Monday, September 19^{th} and were able to provide students with additional meta major resources at that event.

ECC Connect Boosts Fall-to-Spring Persistence

| Fall to Spring Persistence | Fall 2018 | Fall 2019 | Fall 2020 | Fall 2021 |
|----------------------------|-----------|-----------|-----------|-----------|
| Connect Student | 82% | 80% | 78% | 71% |
| In Support Program | 88% | 85% | 85% | 79% |
| Not in Support Program | 71% | 73% | 71% | 64% |
| American Indian | 67% | 92% | 75% | 78% |
| Asian | 86% | 84% | 84% | 75% |
| Black/African American | 73% | 73% | 71% | 65% |
| Hawaiian/Pacific Islander | 84% | 65% | 73% | 61% |
| Hispanic | 83% | 80% | 77% | 70% |
| Two or More Races | 89% | 79% | 78% | 75% |
| Unknown | 67% | 67% | 73% | 63% |
| White | 83% | 85% | 80% | 73% |
| Non-Connect Student | 71% | 65% | 63% | 54% |
| In Support Program | 80% | 73% | 72% | 64% |
| Not in Support Program | 67% | 62% | 60% | 50% |
| American Indian | 77% | 44% | 65% | 36% |
| Asian | 78% | 71% | 67% | 60% |
| Black or African American | 61% | 59% | 58% | 48% |
| Hawaiian/Pacific Islander | 71% | 60% | 51% | 58% |
| Hispanic | 71% | 64% | 62% | 53% |
| Two or More Races | 76% | 71% | 66% | 53% |
| Unknown | 60% | 53% | 60% | 54% |
| White | 75% | 67% | 67% | 56% |
| | | | | |

Recent data indicates that ECC Connect use by faculty has a positive effect on fall-to-spring persistence (11-16%).

In a time of decreased enrollment numbers, ECC Connect use by faculty is more important than ever!

Summer 2022 Sections

| Course | Summer 2020 (9 sections) | Summer 2021 (10 sections) | Summer 2022 (10 sections) |
|--------|-----------------------------|------------------------------|------------------------------|
| 100 | 0 | 1 (1 dual enrollment) | 2 (2 dual enrollment) |
| 101 | 7 | 6 | 6 |
| 102 | 2 | 3 | 2 |

Fall 2022 Sections

| Course | Fall 2020 (23 sections) | Fall 2021 (20 sections) | Fall 2022 (23 sections) |
|--------|----------------------------|----------------------------|----------------------------|
| 100 | 1 (1 dual en.) | 2 (1 dual en.) | 2 (1 dual en.) |
| 101 | 13 | 11 | 13 |
| 101H | 1 | 1 | 1 |
| 102 | 8 | 6 | 7 |

Fall v. Spring 2022 Schedule & Enrollment (Week 3 Snapshot)

Fall 2022

Total Sections: 23 sections

Seats Filled: 858

Overall Fill Rate: 87% fill rate

Online: 15 sections, 96% fill rate

On Campus: 4 sections, 69% fill

Hybrid: 3 sections, 76% fill rate

Dual En: 1 section, 30% fill rate

Spring 2022

Total Sections: 22 sections

Seats Filled: 758

Overall Fill Rate: 77 % fill rate

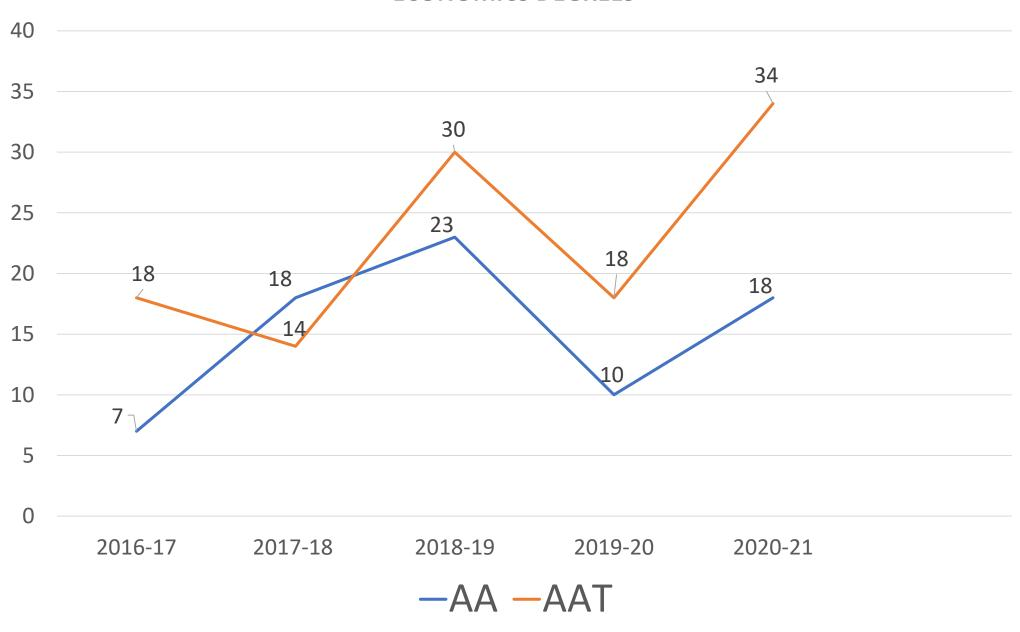
Online: 14 sections, 91% fill rate

On Campus: 4 sections, 40% fill

Hybrid: 3 sections, 56% fill rate

Dual En: 1 section, 90% fill rate

ECONOMICS DEGREES



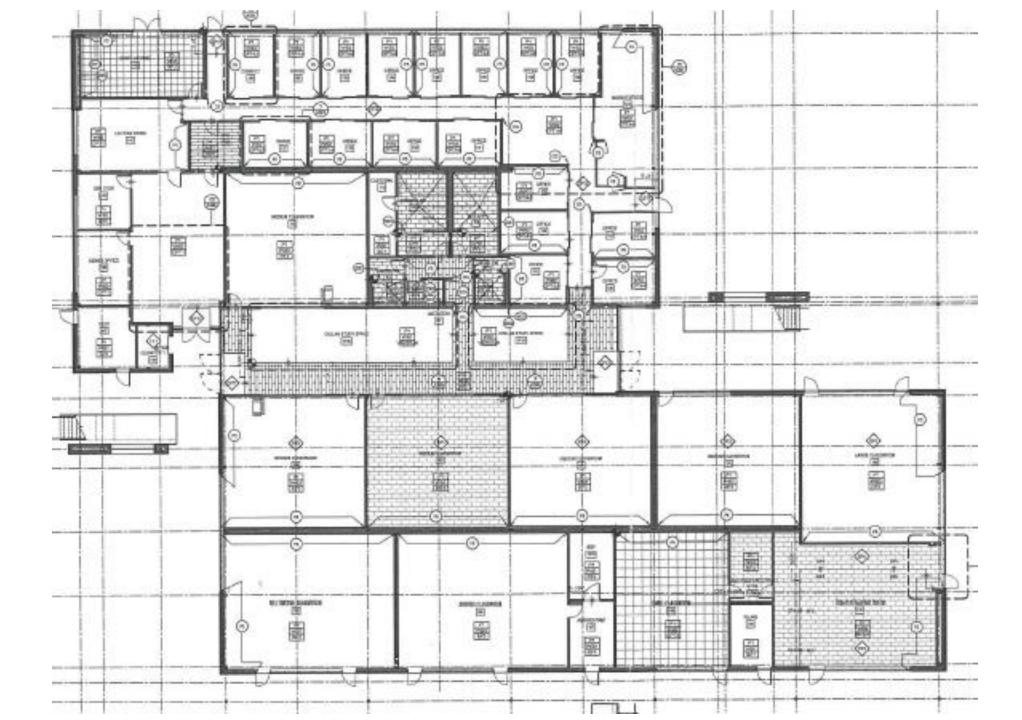
PLOs/SLOs and Curriculum

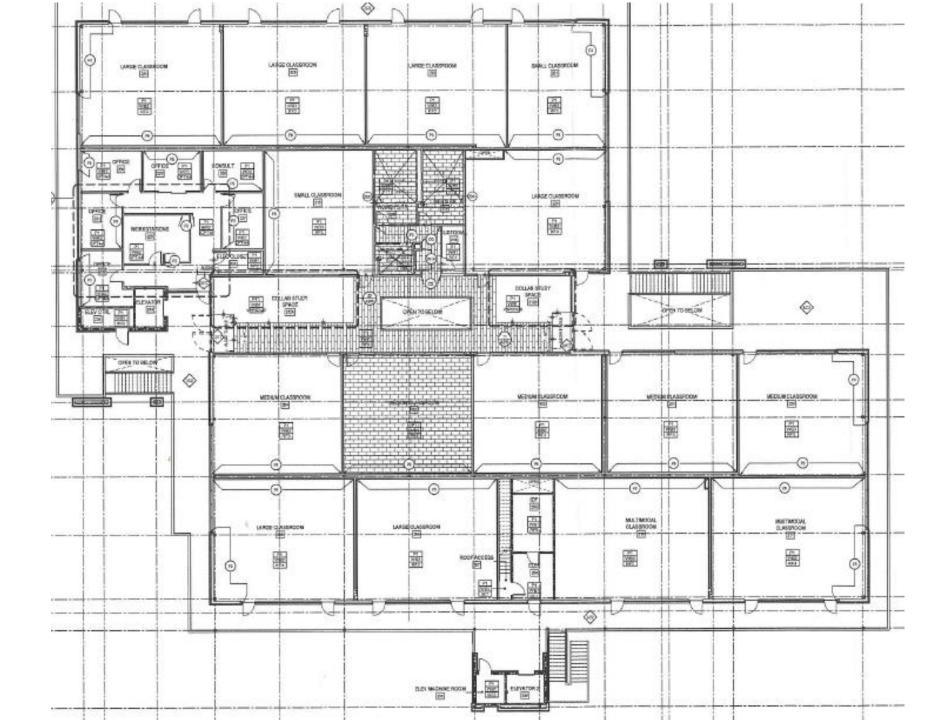
SPRING 2022 ASSESSMENTS

- Completed?
- ECON 1 SLO #1
- ECON 2 SLO #1

CURRICULUM

None!



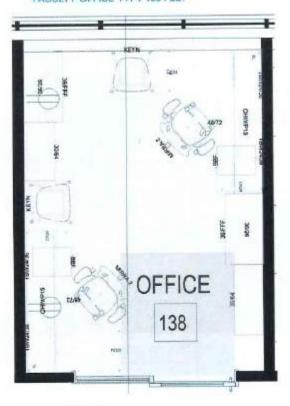


El Camino College Furniture Package

Project Name: Social + Behavioral Science Building Project Number: 402519 Project Location: 16007 Crenshaw Blvd, Torrance, CA 90506 Project Team: Khoi Nguyen / Genaro Galarza Franco



FACULTY OFFICE TYP1 138 / 227



FACULTY OFFICE TYP1

- . (2) CANVAS FREESTANDING EXTENDED CORNER SURFACES
- · (2) BBF PEDESTAL
- . (2) OVERHEADS WITH SLIDING DOORS
- (2) 5H OPEN BOOKCASES
- . (2) 5H HIGH LATERAL FILE WITH OPEN BOOKCASE UNITS
- . (2) TASK CHAIRS
- · (2) GUEST CHAIRS







Project Name: Social + Behavioral Science Building Project Number: 402519

Project Location: 16007 Crenshaw Blvd, Torrance, CA 90506 Project Team: Khoi Nguyen / Genaro Galarza Franco





