
EL CAMINO COLLEGE BY THE NUMBERS Source: El Camino College Office of Institutional Research & Planning and Fiscal Services (2020-2021)




337 VETERANS UTILIZE SUPPORT SERVICES & RESOURCES











DEMOGRAPHICS

43% LATINO
17% UNKNOWN/
DECLINE

14% AFRICAN AMERICAN

12% ASIAN

(Facts and Figures - 2020-21)

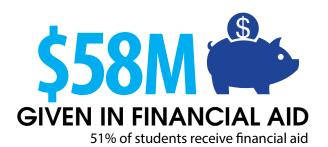
10% WHITE

10/ TWO+

4% TWO+

1% PACIFIC ISLANDER

< 1% AMERICAN INDIAN OR ALASKA NATIVE



Fast
Fast
According to 2020-21 data

CERTIFICATE PROGRAMS

TOP UC TRANSFER SCHOOL

NEARLY DEGREE PROGRAMS CSU TRANSFER SCHOOL

NEARLY
4,240
DEGREES
AWARDED

students invest in education

17 | 2021 ANNUAL REPORT TO THE COMMUNITY